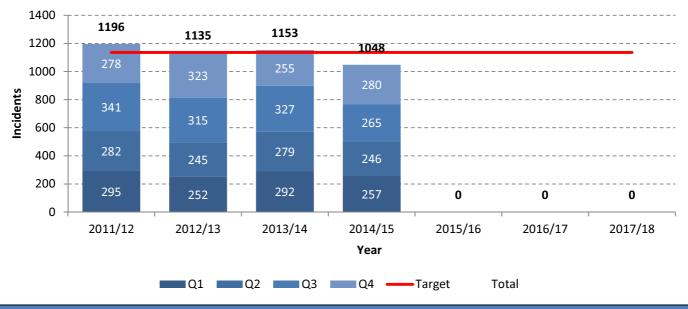
EQUALITY AND DIVERSITY OBJECTIVES – Performance Update - Q4 2014/15

		OBJE	CTIVE			
past ten years Merseyside		Action: We will build on this wor use of our custo modelling and o planning proces individuals at ris	k through the mer insight ur station s to target	Target: To reduce accidental fires in the home and the deaths and injuries they cause on Merseyside by a further 5% by 2017.		
Baseline Where we want to be		2013/14 Performance	2014/15 Service Plan Target	Q4 2014/15		
1196	1136	1153	1170	1048		

Please note baseline based on 2011/12 data

Accidental Dwelling Fires



Commentary

At the end of Q4 there has been a total of 1048 Accidental Dwelling Fires attended across Merseyside. Both the E&D target of 1136 and Service Plan target of 1170, have been acheived.

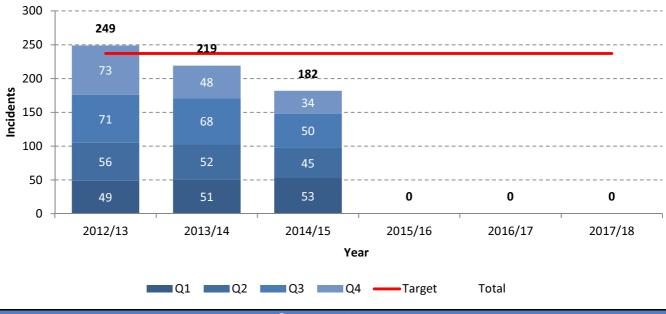
The use of Customer Insight and more specifically the Vulnerable Person's Index, will ensure a more targeted approach to Home Fire Safety Check visits allowing us to identify the most high risk and vulnerable people who have never previously received a visit from Merseyside Fire and Rescue Service and are also known to our partner agencies.

Also, qualitative Home Fire Safety Checks will ensure that people are given the relevant home safety advice and that every contact with Merseyside Fire and Rescue Service counts.

		OBJE	CTIVE		
Equality Objective 2: We will reduce risk for people who live in rented properties across Merseyside		Action: By continue productive relation Registered Social	onships with	Target: To cut accidental kitchen fires in social housing b 5% by 2017.	
Baseline	Where we want to be	2013/14 Performance	2014/15 Service Plan Target	Q4 2014/15	
249	237	219	Monitoring Only	182	

Please note baseline based on 2012/13 data

Accidental Kitchen Fires in RSL Properties



Commentary

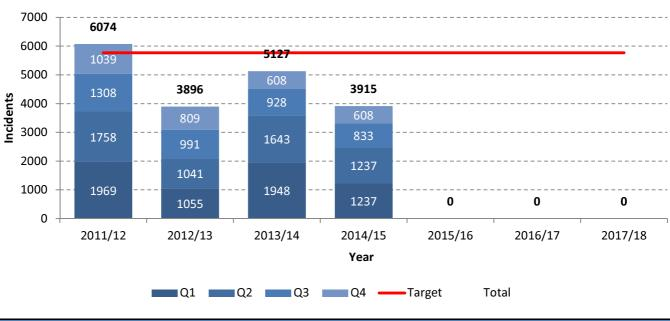
At the end of quarter 4 2014/15 there have been a total of 182 Accidental Dwelling Fires in Registered Social Landlord (RSL) properties. For the second year in succession the target of 237 has been achieved.

Close working partnerships formed with Registered Providers has allowed us to identify high risk and vulnerable tenants and deliver appropriate interventions to reduce the risk of fire in the kitchen and home. Also the introduction of assistive technology will allow the installation of safety equipment such as Wi-Fi heat alarms and cooker isolation switches to reduce the risk in the kitchen even further.

Please note data is correct as of 13/04/2015, late fire report submissions and Quality Assurance can affect this count

	OBJECTIVE										
Equality Objective 3: We will continue to engage with young people in vulnerable areas		Action: Through winning youth er programmes		Target: Reducing deliberate antisocial behaviour fire setting by 5% by 2017.							
Baseline Where we want to be		2013/14 Performance	2014/15 Service Plan Target	Q4 2014/15							
6070	5767	5127	5062	3915							

Please note baseline based on 2011/12 data



Deliberate Secondary Fires

Commentary

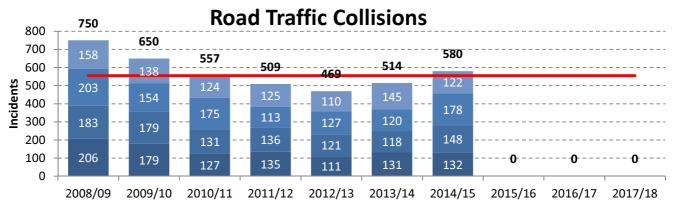
At the end of quarter 4 2014/15 there had been a total of 3915 deliberate secondary fires this equates to 1213 fewer incidents (-23.6%) attended when compared to 2013/14. When compared to the E&D target of 5767 incidents attended by the end of 2017/18 this target has been achieved for the 4th year in succession.

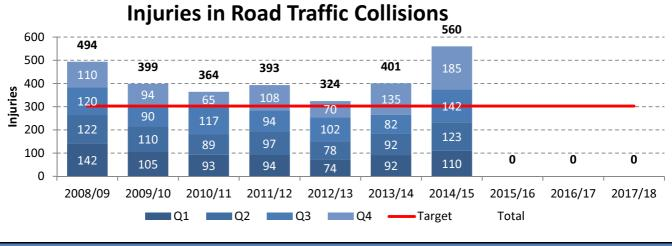
Through an intelligence led risk management approach, we will continue to identify arson and ASB hotspots to reduce secondary fires through education and engaging with our partner agencies. We will also deploy our resources efficiently during spate conditions to ensure that our communities receive a quality service delivery around the reduction of risk in our communities.

Please note data is correct as of 13/04/2015, late fire report submissions and Quality Assurance can affect this count

		OBJE	CTIVE			
Equality Objective 4: We will work with at risk groups and local partners to contribute to the reduction in the number and severity of road traffic collisions across Merseyside		Action: To work achieving the loo reducing the nur killed or seriousl traffic collisions	cal target of	Target: Reducing the number of people killed or seriously injured in road traffic collisions by 37.5% by 2020.		
Baseline	Where we want to be	2013/14 Performance	2014/15 Service Plan Target	Q4 2014/15		
		Road Traffi	c Collisions			
888	555	514	468	580		
	I	njuries in Road	Traffic Collisior	IS		
485	303	401	355	560		

Please note baselines based on average of 2004/05 - 2007/08 data





Commentary

Concerning both RTC injuries and fatalities the E&D targets for both indicators has been missed. Work is ongoing to understand why attendances and injuries in Road Traffic Collisions has risen so abruptly, this includes devising Data Sharing Protocols with Merseyside Police to obtain additional data to allow further insight into who exactly is involved in these incidents.

Please note data is correct as of 13/04/2015, late fire report submissions and Quality Assurance can affect this count

				Target: To increase the	
Equality Objective 5: Our aim is to create a strong cohesive organisation which is positive about rising to the future challenges we face. Where we		the representation	i is to increase on of all minority e communities i the Fire and	Target: To increase the diversity of our workforce and volunteers in order to reflect th local community we serve and increase applications for roles within the organisation (including volunteering) for those protected groups under- represented currently within ou workforce.	
Baseline Where we want to be		2013/14 Performance Target		Q4 2014/15	

Commentary

Data has been collated to look at two main characteristics, Gender and Ethnicity, for two recruitment exercises : Apprenticeships and FF recruitment. The data below can be considered as the Benchmark to measure against going forward. <u>Apprenticeships</u> : 12 recruited - Gender: 7 male (58%) and 5 Female (42%) Ethnicity : 11 White British (92%) and 1 BME (8%) <u>Fire Fighter Recruitment :</u> 16 Recruited - Gender: 13 Male (81%) and 3 Female (19%), Ethnicity: 14 White British (87.5%) and 1 BME (6.25%) and 1 prefer not to say (6.25%) . Further detailed report is currently being completed by the positive action team with support from the Diversity and Consultation Manager to provide a fuller Equality Impact Assessment for all stages of recruitment.

Quarter under

Review

Year Under Review 2014/15

Q4

Year	Quarter	2011/12	2012/13	2013/14	2014/15	2015/16	2016/17	2017/18
	Q1	295	252	292	257			
Accidental Dwelling	Q2	282	245	279	246			
Fires	Q3	341	315	327	265			
	Q4	278	323	255	280			
	Target	1136	1136	1136	1136	1136	1136	1136
	Total	1196	1135	1153	1048	0	0	0

Year	Quarter	2012/13	2013/14	2014/15	2015/16	2016/17	2017/18
	Q1	49	51	53			
Kitchen Fires in RSL	Q2	56	52	45			
KILCHEN FILES IN KSL	Q3	71	68	50			
	Q4	73	48	34			
	Target	237	237	237	237	237	237
	Total	249	219	182	0	0	0

Year	Quarter	2011/12	2012/13	2013/14	2014/15	2015/16	2016/17	2017/18
	Q1	1969	1055	1948	1237			
Deliberate	Q2	1758	1041	1643	1237			
Secondary Fires	Q3	1308	991	928	833			
	Q4	1039	809	608	608			
	Target	5767	5767	5767	5767	5767	5767	5767
	Total	6074	3896	5127	3915	0	0	0

Year	Quarter	2008/09	2009/10	2010/11	2011/12	2012/13	2013/14	2014/15	2015/16	2016/17	2017/18
	Q1	206	179	127	135	111	131	132			
Road Traffic	Q2	183	179	131	136	121	118	148			
Collision	Q3	203	154	175	113	127	120	178			
	Q4	158	138	124	125	110	145	122			
	Target	555	555	555	555	555	555	555	555	555	55
	Total	750	650	557	509	469	514	580	0	0	

	Quarter	2008/09	2009/10	2010/11	2011/12	2012/13	2013/14	2014/15	2015/16	2016/17	2017/18
	Q1	142	105	93	94	74	92	110			
RTC Injuries	Q2	122	110	89	97	78	92	123			
RTC Injuries	Q3	120	90	117	94	102	82	142			
	Q4	110	94	65	108	70	135	185			
	Target	303	303	303	303	303	303	303	303	303	303
	Total	494	399	364	393	324	401	560	0	0	C